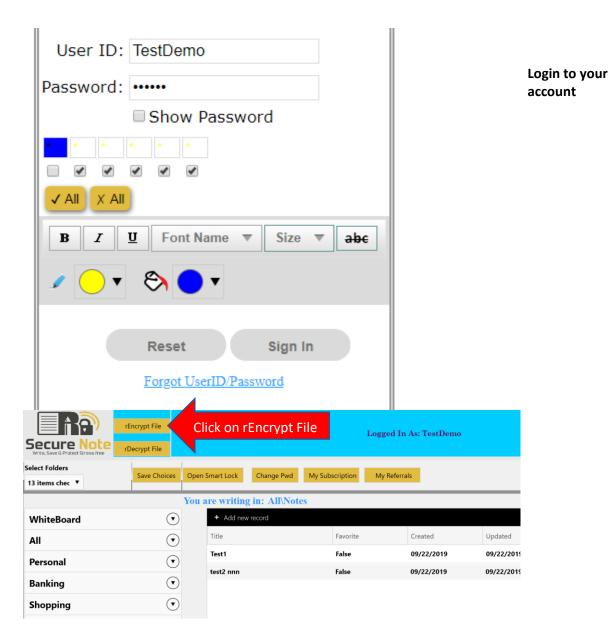
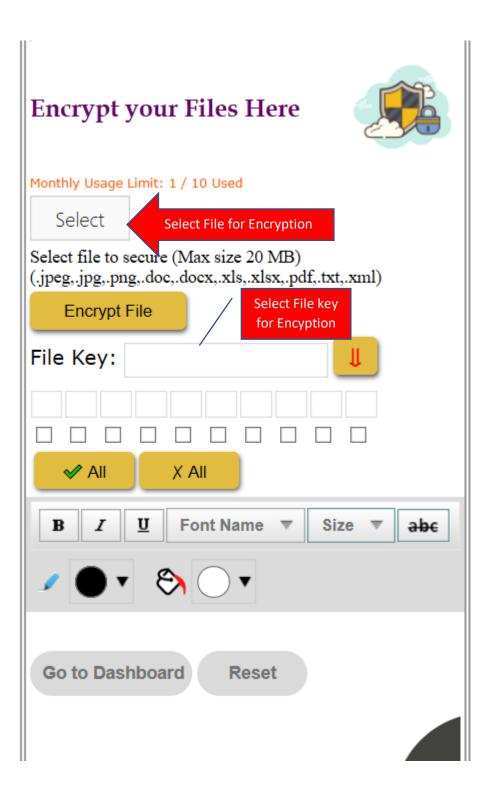
How to Encrypt my file





Click on "Select" Button

⊢ → × ↑ 🖡	> This P	C > Documents > Investment Doc	v 0	Search Investment Doc	ρ
Organize 🔹 New	/ folder				
💄 This PC	٨	Name	Date modified	Туре	Size ′
🧊 3D Objects		🖳 doc1	8/30/2019 6:22 PM	Microsoft Word D	
📃 Desktop	L	doct KS	8/30/2019 6:22 PM	PDF File	1
Documents		doc2	8/30/2019 6:24 PM	Microsoft Word D	
🖶 Downloads	√ <	A	0.00.0040.005.014	10 A.U. 18	>
Fi	le name:	doc1	v	All Files	V
				Open	Cancel

You can Select file that you want to encrypt

Click on "Open"

Encrypt your Files Here
doc1.pdf Uploaded. Size: 126549 bytes
Select file to secure (Max size 20 MB) (.jpeg,.jpg.,png, doc, docx, xls, xlsx, pdf, txt, xml)
Encrypt File
File Key: HelloWorld
H <u>e</u> ll <u>o</u> W <u>o</u> rl <u>d</u>
✓ All X All
B I U Font Name ▼ Size ▼ abc

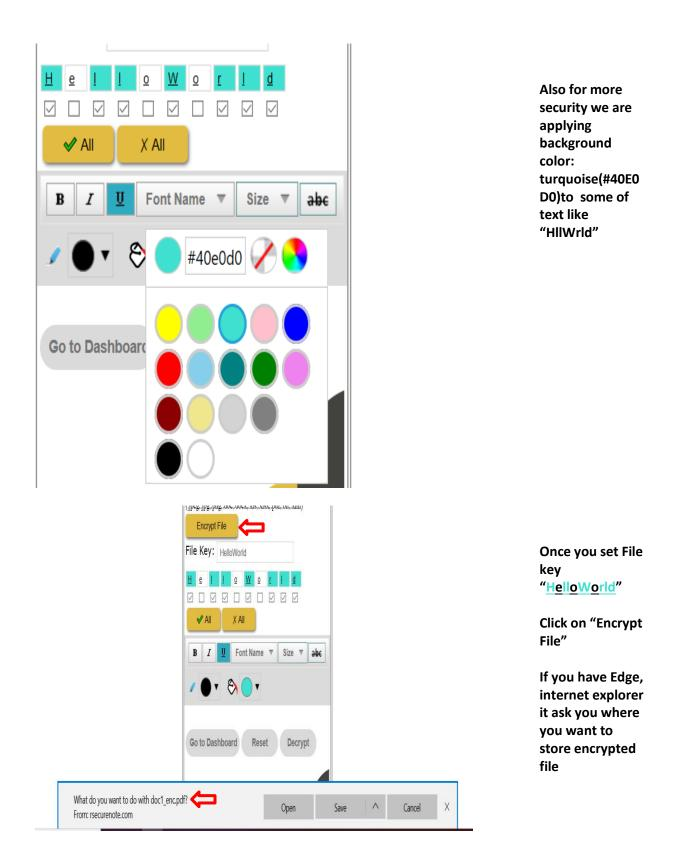
Select file of size					
upto 20MB.					
Supported file					
types are shown					
in picture.					

Enter File Key to secure your file.

In given picture we enter File Key as "HelloWorld"

And apply formatting as: All text have font style: <u>underline</u>

Also for more security we are applying background color: turquoise(#40E0 D0)to some of text like "HIIWrld"



H S I I Q W Q T I G V V V V V V V V V V AII X AII B Z U Font Name V Size V abc V V V V V V V V V V V V V V V V V V V	Select file to secure (Max size 20 MB) (jpeg.jpgpngdoc,.docxxlsxlsxpdf,.txt,.xml) Encrypt File File Key: HelloWorld

If its chrome then it will automatically be downloaded in "download folder"

Once you can have encrypted file you can upload on "rclould" using rSecureNote or you can share your friends with key or you can store locally on your pc.